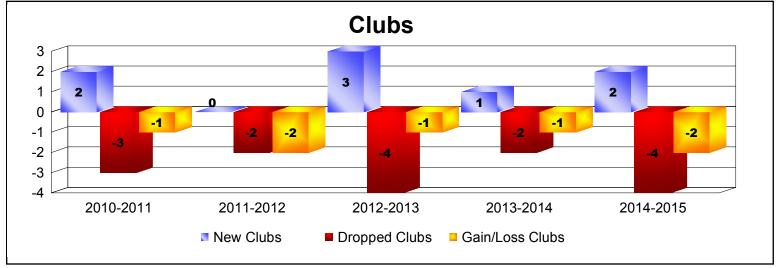
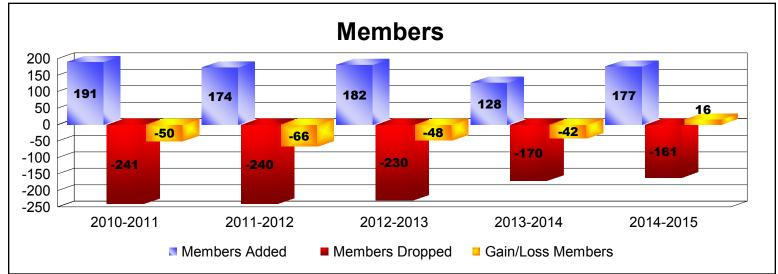
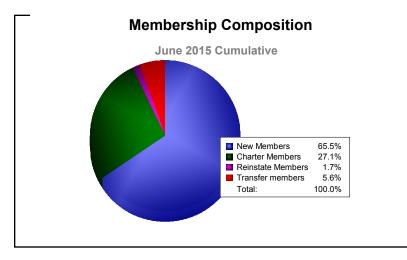
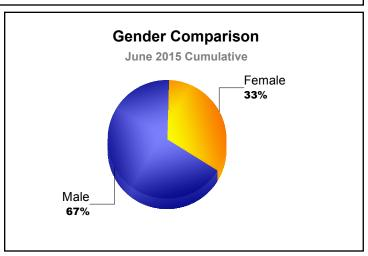
District 7 I As of June 2015 Cumulative

Year	New Clubs	Dropped Clubs	Gain/ Loss Clubs	New Members	Charter Members	Reinstate Members	Transfer Members	Total Member Added	Total Members Dropped	Gain/ Loss Members
2010-2011	2	-3	-1	131	47	9	4	191	-241	-50
2011-2012	0	-2	-2	156	0	8	10	174	-240	-66
2012-2013	3	-4	-1	92	71	4	15	182	-230	-48
2013-2014	1	-2	-1	89	33	2	4	128	-170	-42
2014-2015	2	-4	-2	116	48	3	10	177	-161	16
Average	2	-3	-1	117	40	5	9	170	-208	-38









MBR0065 Page 1 of 1 7/23/2015 9:11:49AM